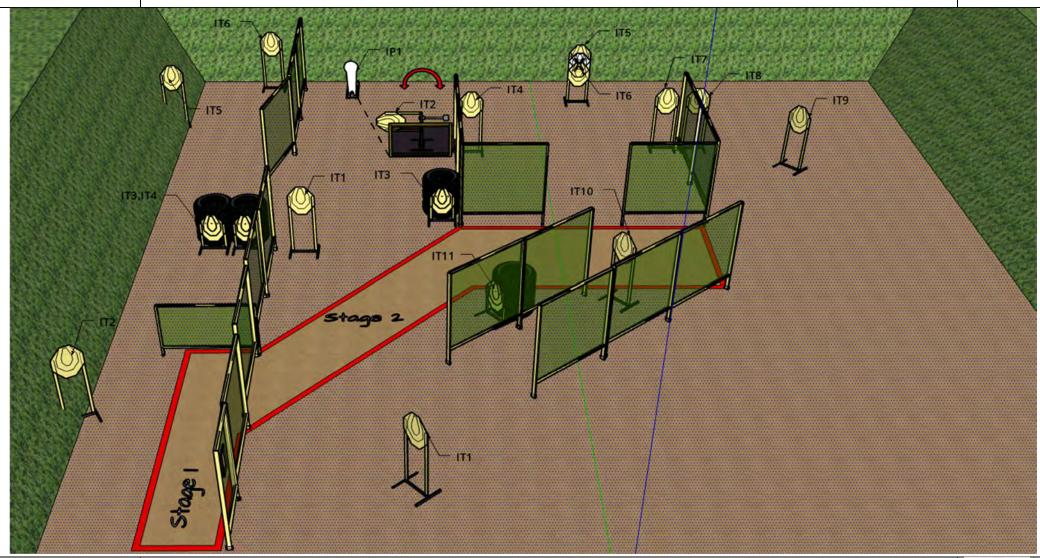


Limpopo Storm 2025

No	Stage	Type Course	Min No of rounds	Points
1	Stage 1	Short	12	60
2	Stage 2	Medium	23	115
3	Stage 3	Short	12	60
4	Stage 4	Short	12	60
5	Stage 5	Medium	16	90
6	Stage 6	Medium	14	70
7	Stage 7	Short	12	60
8	Stage 8	Short	12	60
9	Stage 9	Medium	14	70
10	Stage 10	Medium	24	120
11	Stage 11	Short	12	60
12	Stage 12	Medium	22	110
13	Stage 13	Short	12	60
14	Stage 14	Short	12	60
15	Stage 15	Short	12	60
16	Stage 16	Medium	24	120
17	Stage 17	Medium	24	120
18	Stage 18	Medium	24	120
19	Stage 19	Short	12	60
20	Stage 20	Short	12	60
21	Stage 21	Short	12	60
22	Stage 22	Medium	16	90
23	Stage 23	Medium	13	65
24	Stage 24	Short	12	60
25	Stage 25	Medium	18	90
26	Stage 26	Medium	18	90
27	Stage 27	Short	12	60
28	Stage 28	Medium	14	70
29	Stage 29	Medium	16	90
30	Stage 30	Medium	22	110
		Total	470	2350

Targets	6 IPSC T	IPSC Targets								
Min number of rounds	12	Type of Course Short Start Signal On audible Signal Distance 5-15m								
PCC/HG Ready Condition	Option 1	tion 1								
Start Position	Compet	ompetitors start standing anywhere in demarcated area								
Stage Procedure	On audi	ble signal, engage targets	i.					9		



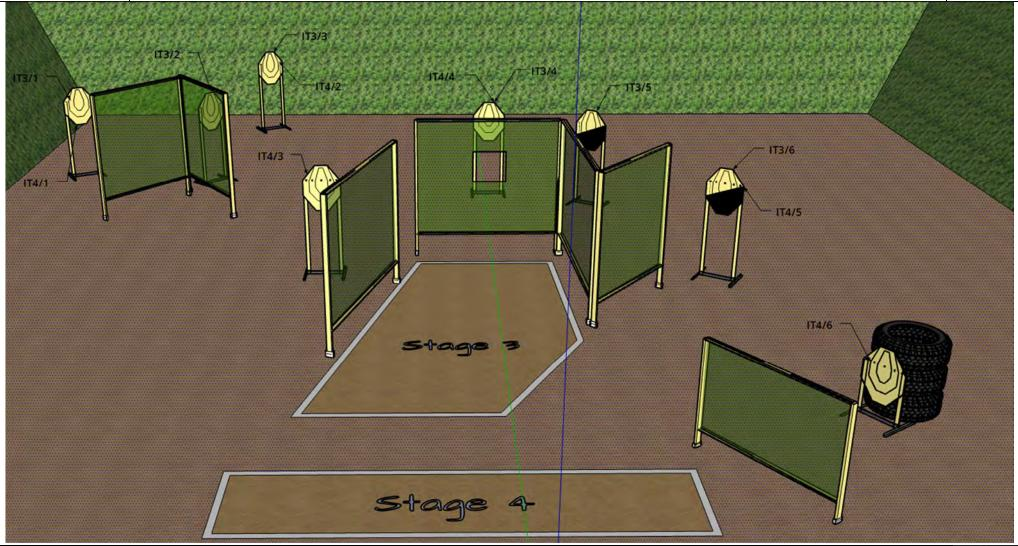


Targets	11 IPSC Targets and 1 IPSC Poppe	1 IPSC Targets and 1 IPSC Popper								
Min number of rounds	23 Type of Course	Type of Course Medium Start Signal On audible Signal Distance 5-15m								
PCC/HG Ready Condition	Option 1	ition 1								
Start Position	Competitors start standing anyw	Competitors start standing anywhere in demarcated area								
Stage Procedure	On audible signal, engage target	On audible signal, engage targets. IP1 activate moving target IT 2 and remain visible								



Targets	6 IPSC T	IPSC Targets								
Min number of rounds	12	Type of Course Short Start Signal On audible Signal Distance 5-15m								
PCC/HG Ready Condition	Option 1	tion 1								
Start Position	Compet	ompetitors start standing anywhere in demarcated area								
Stage Procedure	On audi	ble signal, engage targets	i.					9		



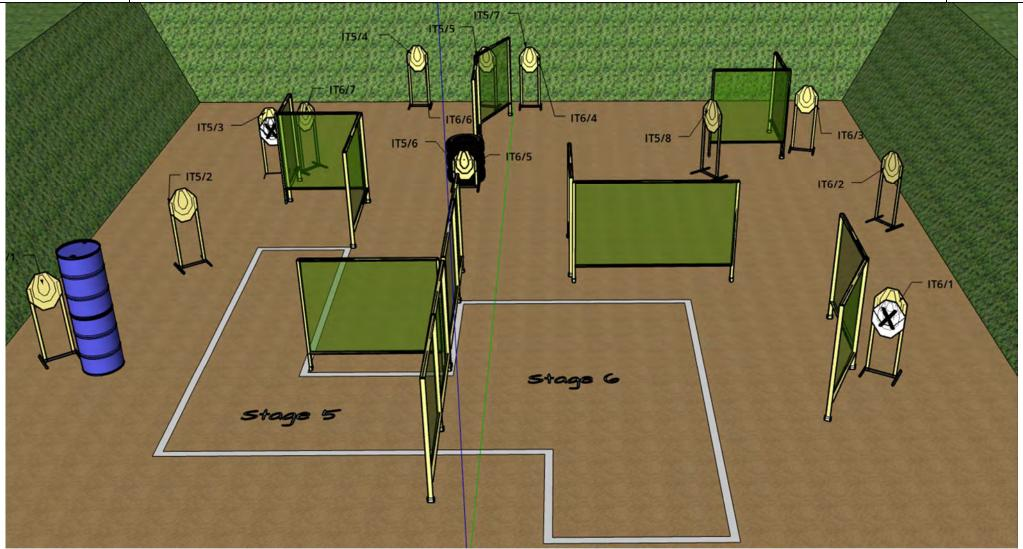


Targets	6 IPSC Targets	PSC Targets								
Min number of rounds	12 Type of Course	Type of Course Short Start Signal On audible Signal Distance 5-15m								
PCC/HG Ready Condition	Option 1	on 1								
Start Position	Competitors start anywhere in de	mpetitors start anywhere in demarcated area								
Stage Procedure	On audible signal, engage targets.									



Targets	8 IPSC Ta	IPSC Targets								
Min number of rounds	16	Type of Course Medium Start Signal On audible Signal Distance 5-15m								
PCC/HG Ready Condition	Option 1	on 1								
Start Position	Competi	mpetitors start standing anywhere in demarcated area								
Stage Procedure	On audil	n audible signal, engage targets.								



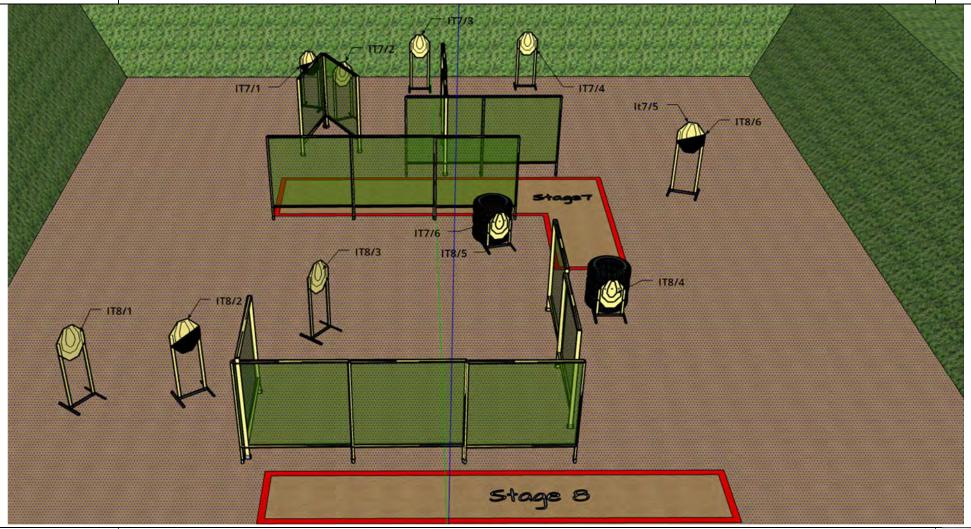


Targets	7 IPSC Ta	SC Targets									
Min number of rounds	14	Type of Course Medium Start Signal On audible Signal Distance 5-15m									
PCC/HG Ready Condition	Option 1	tion 1									
Start Position	Competi	ompetitors start standing anywhere in demarcated area									
Stage Procedure	On audil	On audible signal, engage targets.									



Targets	6 IPSC Ta	6 IPSC Targets									
Min number of rounds	12	2 Type of Course Short Start Signal On audible Signal Distance 5-15m									
PCC/HG Ready Condition	Option 1	ption 1									
Start Position	Competit	Competitors start standing anywhere in demarcated area									
Stage Procedure	On audib	le signal, engage targets			_						

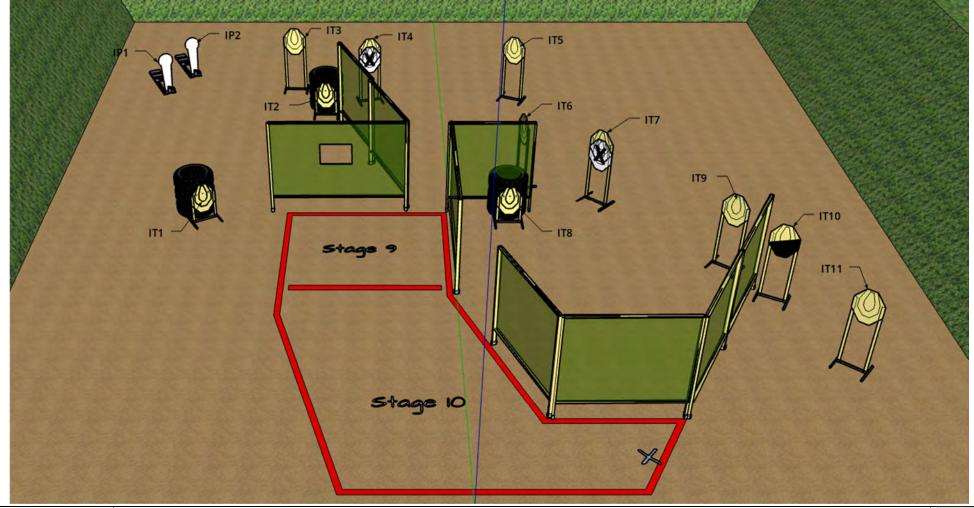




Targets	6 IPSC Ta	argets						6.77	
Min number of rounds	12	Type of Course	Short	Start Signal	On audible Signal	Distance	5-15m	978	
PCC/HG Ready Condition	Option 1	_							
Start Position	Competi	mpetitors start standing anywhere in demarcated area							
Stage Procedure	On audik	On audible signal, engage targets.							

Targets	6 IPSC Ta	IPSC Targets, 2 IPSC Poppers									
Min number of rounds	14	4 Type of Course Medium Start Signal On audible Signal Distance 5-15m									
PCC/HG Ready Condition	Option 1	ption 1									
Start Position	Competi	ompetitors start standing anywhere in demarcated area									
Stage Procedure	On audil	On audible signal, engage targets.									



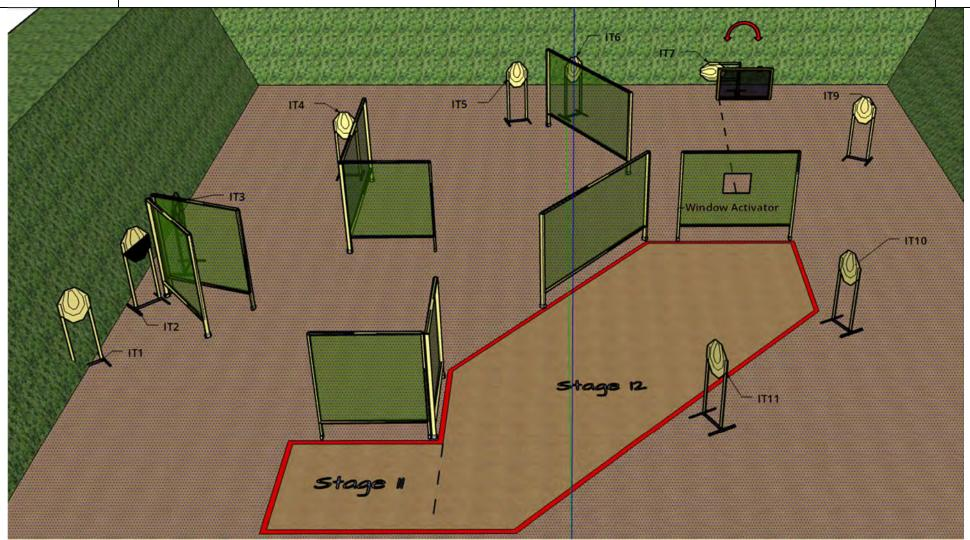


Targets	11 IPSC Targets, 2 IPSC Pop	1 IPSC Targets, 2 IPSC Poppers									
Min number of rounds	24 Type of Cours	Type of Course Short Start Signal On audible Signal Distance 5-15m									
PCC/HG Ready Condition	Option 1	tion 1									
Start Position	Competitors start standing	ompetitors start standing with 1 foot touching at X									
Stage Procedure	On audible signal, engage targets.										



Targets	6 IPSC Ta	IPSC Targets									
Min number of rounds	12	Type of Course Short Start Signal On audible Signal Distance 5-15m									
PCC/HG Ready Condition	Option 1	vtion 1									
Start Position	Competi	ompetitors start standing anywhere in demarcated area									
Stage Procedure	On audil	ble signal, engage targets				_					



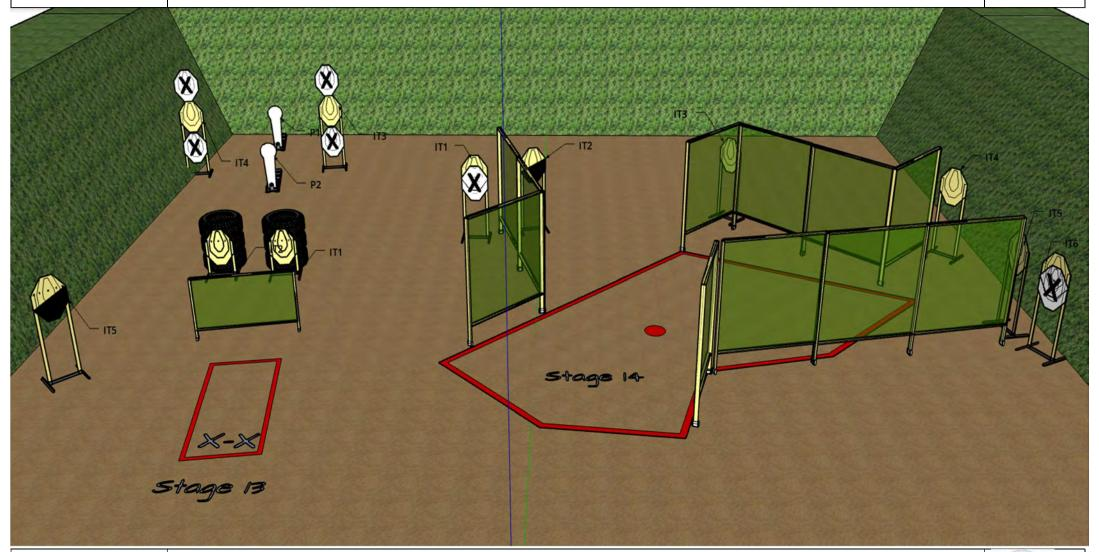


Targets	11 IPSC Targets						
Min number of rounds	22 Type of Course	Medium	Start Signal	On audible Signal	Distance	5-15m	
PCC/HG Ready Condition	Option 1						- 4
Start Position	Competitors start standing anyw	here in demarcate	d area				
Stage Procedure	On audible signal, engage targets	j.					S



Targets	5 IPSC T	argets, 2 IPSC Poppers							
Min number of rounds	12	Type of Course	Short	Start Signal	On audible Signal	Distance	5-15m		
PCC/HG Ready Condition	Option 1	tion 1							
Start Position	Compet	mpetitors start standing anywhere in demarcated area							
Stage Procedure	On audi	ble signal, engage targets	. IP2 activate mov	ing target IT4 and IT	4 will activate moving target	: IT3			

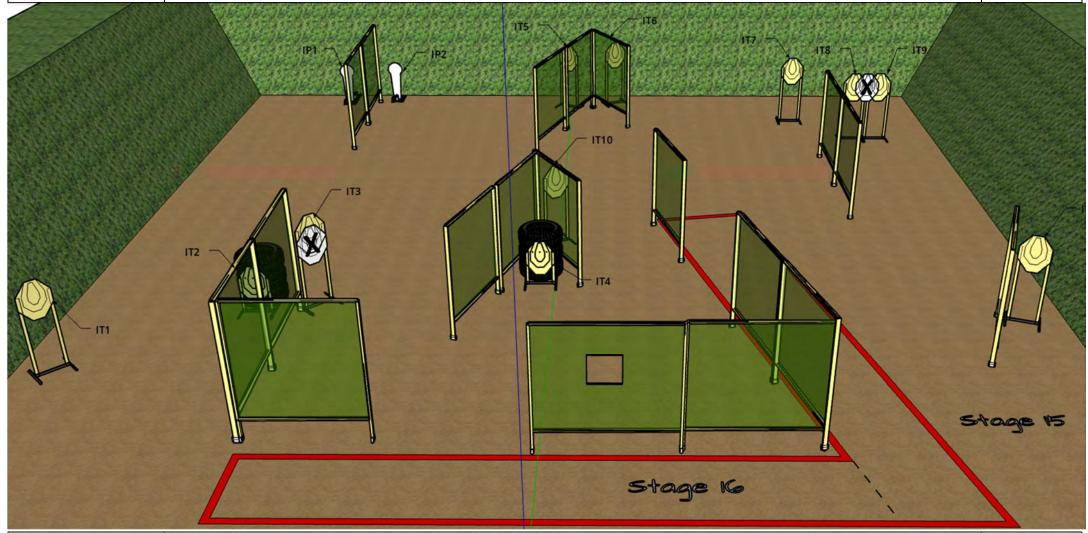




Targets	6 IPSC Ta	argets						6-22		
Min number of rounds	12	Type of Course	Short	Start Signal	On audible Signal	Distance	5-15m	915		
PCC/HG Ready Condition	Option 1									
Start Position	Competit	ompetitors start standing anywhere in demarcated area								
Stage Procedure	On audib	ole signal, engage targets.						Stage 14		

Targets	6 IPSC T	argets								
Min number of rounds	12	Type of Course	Short	Start Signal	On audible Signal	Distance	5-15m			
PCC/HG Ready Condition	Option 1	on 1								
Start Position	Compet	petitors start standing anywhere in demarcated area								
Stage Procedure	On audi	ble signal, engage targets).							



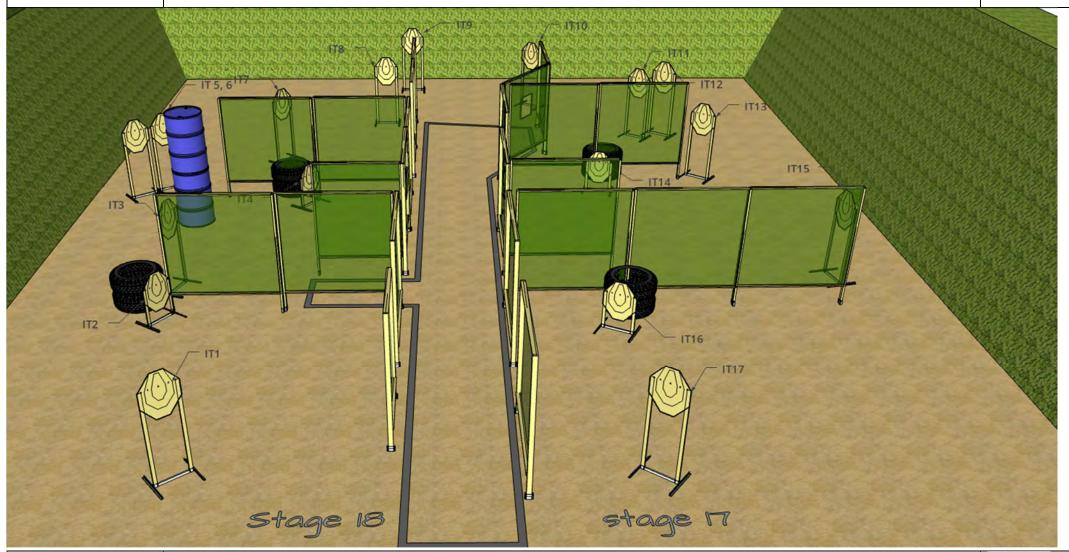


Targets	11 IPSC 1	1 IPSC Targets, 2 IPSC Poppers								
Min number of rounds	24	Type of Course	Medium	Start Signal	On audible Signal	Distance	5-15m			
PCC/HG Ready Condition	Option 1	tion 1								
Start Position	Competi	mpetitors start standing anywhere in demarcated area								
Stage Procedure	On audib	ole signal, engage targets	•							



Targets	9 IPSC T	argets								
Min number of rounds	18	Type of Course	Medium	Start Signal	On audible Signal	Distance	5-15m			
PCC/HG Ready Condition	Option 2	on 1								
Start Position	Compet	npetitors start standing anywhere in demarcated area								
Stage Procedure	On audi	ble signal, engage targets	5.	_				3		



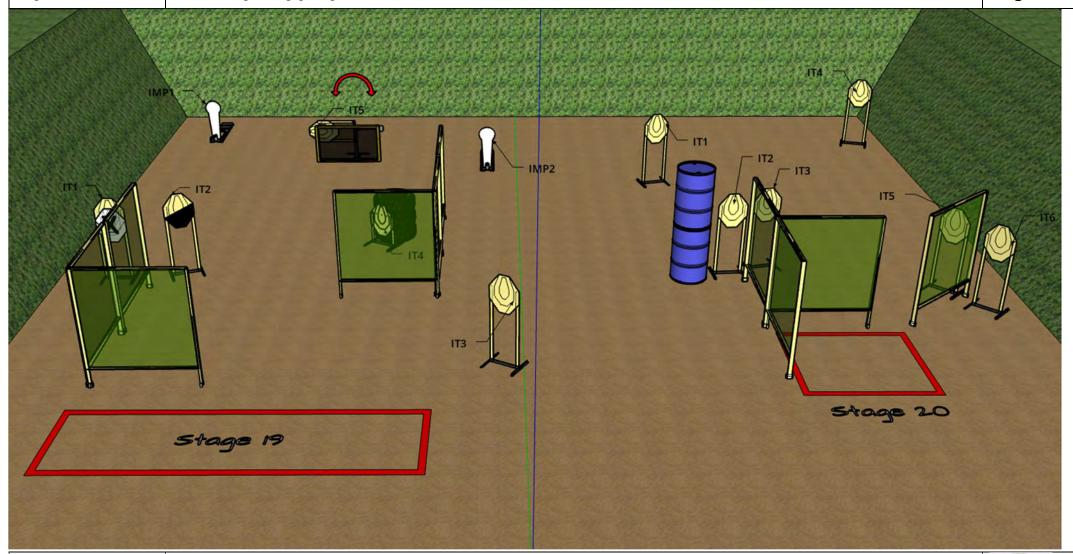


Targets	10 IPSC Targets									
Min number of rounds	20 Type	of Course	Medium	Start Signal	On audible Signal	Distance	5-15m			
PCC/HG Ready Condition	Option 1	ion 1								
Start Position	Competitors start	npetitors start standing anywhere in demarcated area								
Stage Procedure	On audible signal,	engage targets.						S		



Targets	5 IPSC Ta	argets, 2 IPSC Mini Popp	ers						
Min number of rounds	12	Type of Course	Short	Start Signal	On audible Signal	Distance	5-15m		
PCC/HG Ready Condition	Option 1	rtion 1							
Start Position	Compet	empetitors start standing anywhere in demarcated area							
Stage Procedure	On audil	ble signal, engage targets	s. IMP1 and IMP 2	will activate IT5 and	remain visible.				



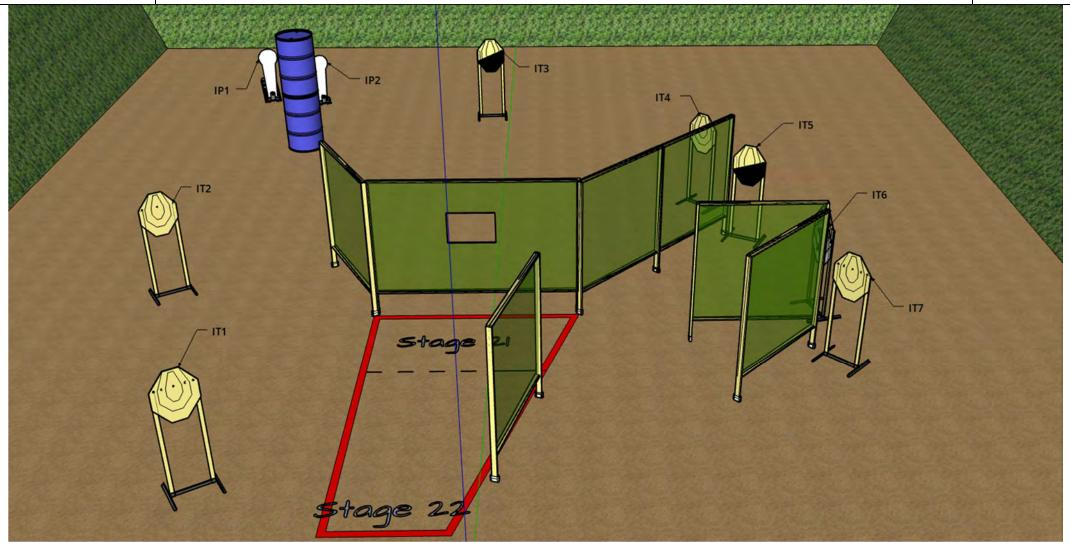


Targets	6 IPSC Targets								
Min number of rounds	12 Type of Course	Short	Start Signal	On audible Signal	Distance	5-15m			
PCC/HG Ready Condition	Option 1								
Start Position	Competitors start standing anyw	npetitors start standing anywhere in demarcated area							
Stage Procedure	On audible signal, engage targets	i.					S		



Targets	5 IPSC Ta	argets, 2 IPSC Poppers							
Min number of rounds	12	Type of Course	Short	Start Signal	On audible Signal	Distance	5-15m		
PCC/HG Ready Condition	Option 1	ion 1							
Start Position	Competi	mpetitors start standing anywhere in demarcated area							
Stage Procedure	On audil	ble signal, engage targets							



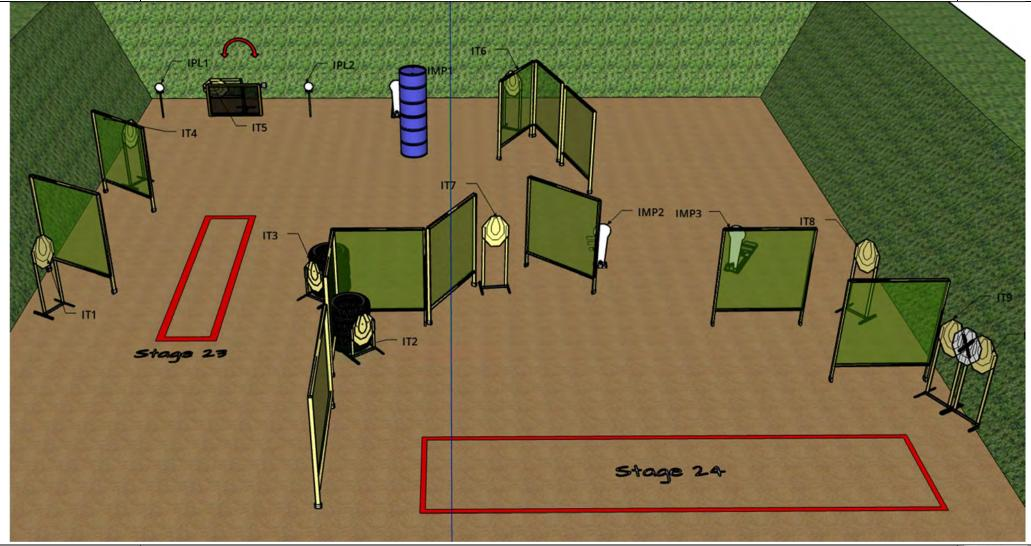


Targets	7 IPSC Targets, 2 IPSC Poppers						4			
Min number of rounds	16 Type of Course	Short	Start Signal	On audible Signal	Distance	5-15m	6			
PCC/HG Ready Condition	Option 1	on 1								
Start Position	Competitors start standing anywl	mpetitors start standing anywhere in demarcated area								
Stage Procedure	On audible signal, engage targets	•					S			



Targets	5 IPSC T	argets, 1 IPSC Mini Poppe	er and 2 IPSC plate	S					
Min number of rounds	13	Type of Course	Medium	Start Signal	On audible Signal	Distance	5-15m		
PCC/HG Ready Condition	Option 1	ition 1							
Start Position	Compet	ompetitors start standing anywhere in demarcated area							
Stage Procedure	On audi	ble signal, engage targets	. IMP1 will activa	te IT5 and remain vis	ible.	_			



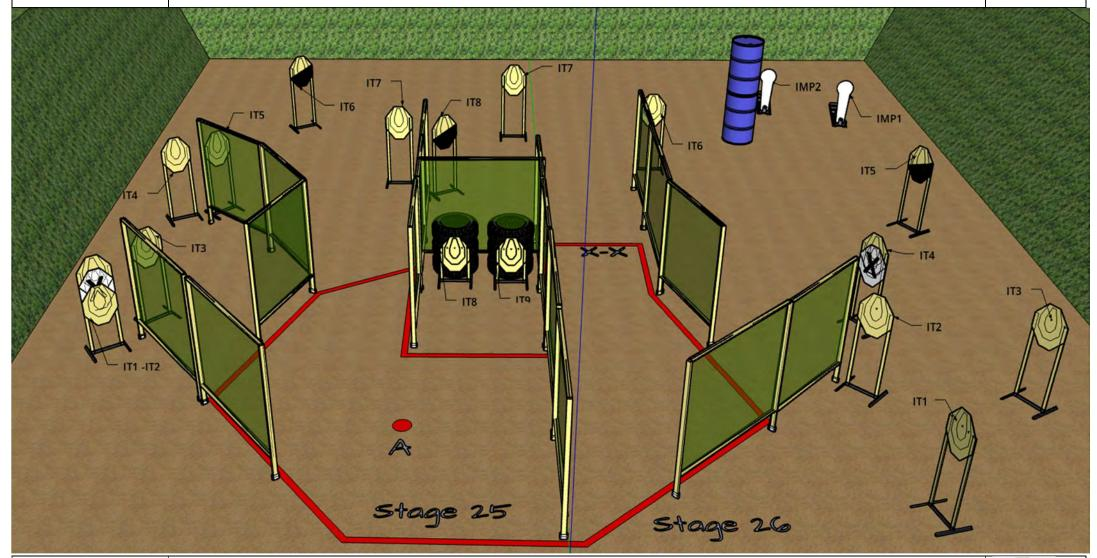


Targets	5 IPSC Targets, 2 IPSC Mini Poppers								
Min number of rounds	12 Type of Course	Short	Start Signal	On audible Signal	Distance	5-15m	6		
PCC/HG Ready Condition	Option 1								
Start Position	Competitors start standing anywhere in demarcated area								
Stage Procedure	On audible signal, engage targets.								



Targets	9 IPSC T	9 IPSC Targets									
Min number of rounds	18	Type of Course	Medium	Start Signal	On audible Signal	Distance	5-15m				
PCC/HG Ready Condition	Option 1	Option 1									
Start Position	Compet	Competitors start standing with 1 foot touching at A									
Stage Procedure	On audi	On audible signal, engage targets.									



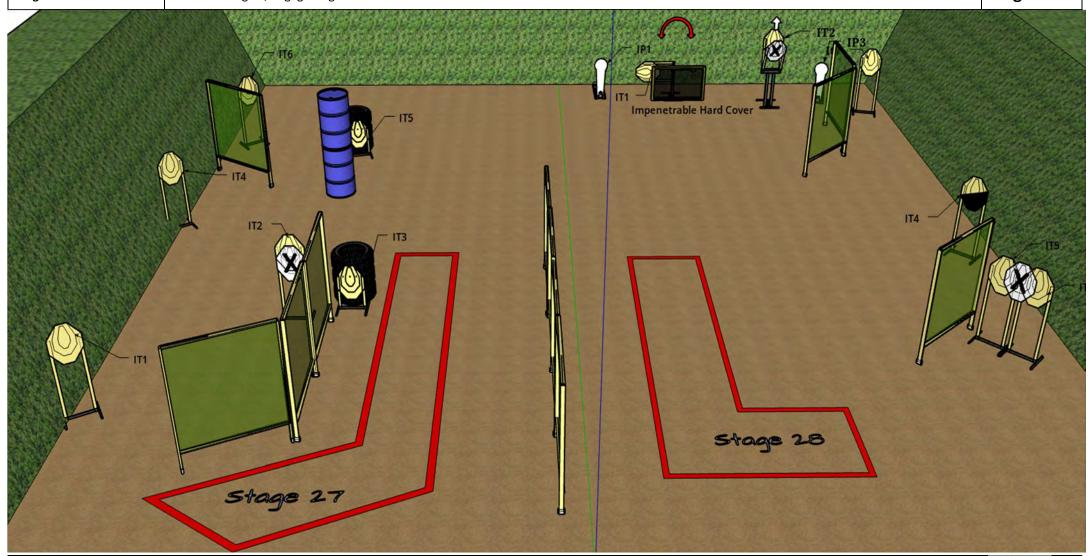


Targets	8 IPSC Targets, 2 IPSC Poppers									
Min number of rounds	18	Type of Course	Medium	Start Signal	On audible Signal	Distance	5-15m			
PCC/HG Ready Condition	Option 1	Option 1 and placed on the table with all other magazines								
Start Position	Competi	Competitors start standing anywhere in demarcated area								
Stage Procedure	On audible signal, engage targets. IMP1 will activate IT2 and IMP3 will activate IT1 and remain visible.									



Targets	6 IPSC T	6 IPSC Targets								
Min number of rounds	12	Type of Course	Short	Start Signal	On audible Signal	Distance	5-15m			
PCC/HG Ready Condition	Option 1	Option 1								
Start Position	Compet	Competitors start standing anywhere in demarcated area								
Stage Procedure	On audi	On audible signal, engage targets.								



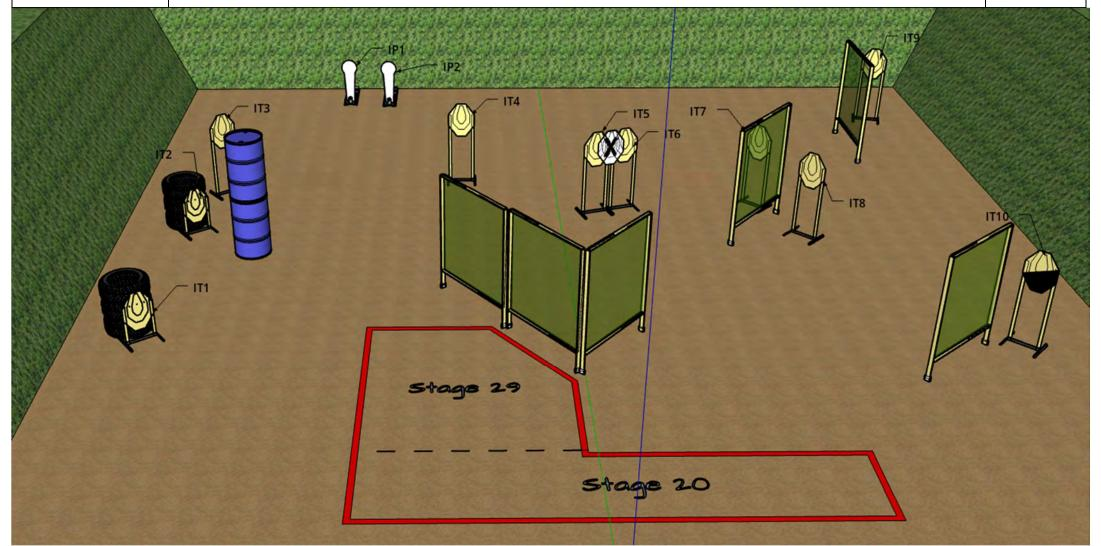


Targets	6 IPSC Targets, 2 IPSC Poppers									
Min number of rounds	14	14 Type of Course Medium Start Signal On audible Signal Distance 5-15m								
PCC/HG Ready Condition	Option 1	Option 1								
Start Position	Competit	Competitors start standing anywhere in demarcated area								
Stage Procedure	On audib	On audible signal, engage targets. IP1 will activate IT1 and IP2 will activate IT2 and remain visible.								



Targets	7 IPSC T	7 IPSC Targets, 2 IPSC Poppers								
Min number of rounds	16	Type of Course	Medium	Start Signal	On audible Signal	Distance	5-15m			
PCC/HG Ready Condition	Option 1	Option 1								
Start Position	Compet	Competitors start standing anywhere in demarcated area								
Stage Procedure	On audible signal, engage targets.									





Targets	10 IPSC Targets, 2 IPSC Poppers									
Min number of rounds	22	22 Type of Course Medium Start Signal On audible Signal Distance 5-15m								
PCC/HG Ready Condition	Option 1	Option 1								
Start Position	Competito	Competitors start standing anywhere in demarcated area								
Stage Procedure	On audible	On audible signal, engage targets.								



Polokwane Shooting Range Limpopo Storm 2025

